

1000 SHELARD PKWY St. Louis Park, MN







PROPERTY HIGHLIGHTS



Convenient Location

between West End and Ridgedale Center



Superior Accessibility & high visibility fromI-394, HWY 55 and HWY 169



Amenities

Unparalleled area and building amenities



Top Talent

recruitment and retention



Close Proximity

to nearby hotels and restaurants



Skyline Views

Remarkable views of Minneapolis

 $\mathbf{2}$













ON-SITE AMENITIES



Fully renovated building



Fitness studiowith Peloton bikes
& shower facilities



Convenient front door, visitor & covered ramp parking with an above market **4.2 per 1,000 parking ratio**



Tenant lounge with wine lockers



Food delivery service by Foodsby



Building

Conference Center



Free Building **Wi-Fi**



Indoor
Bike storage

4

ACCESS & VISIBILITY



LOCATION

Positioned along the prestigious I-394 Corridor, West Ridge is in close proximity to West End, Ridgedale Center, and the Minneapolis CBD, providing numerous hotel, retail, restaurant and service amenities.

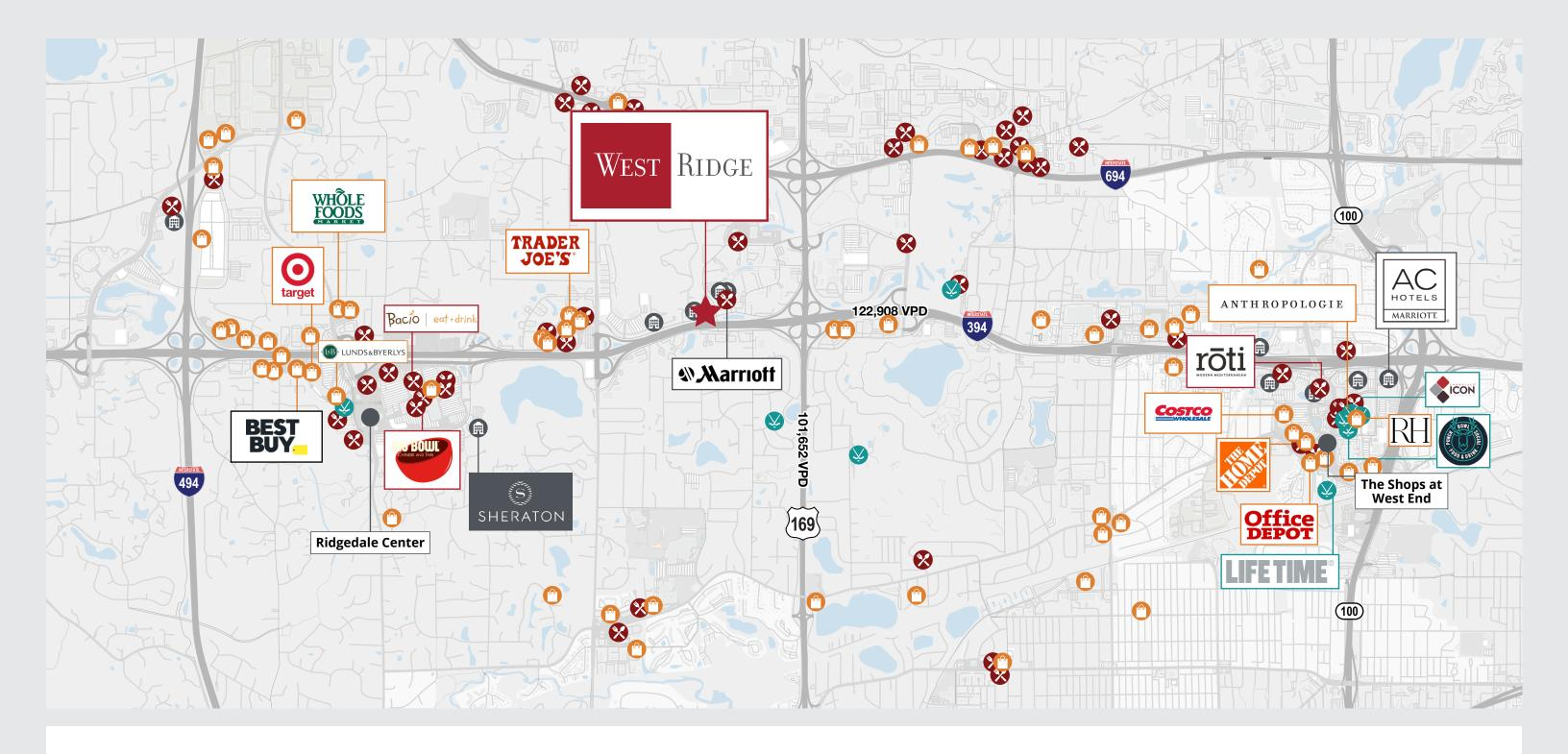


ACCESS

West Ridge maintains direct access to Hwy 169, Hwy 55 and I-394. In addition, the Hwy 169 and I-394 interchange is the last exit before major traffic congestion into Minneapolis begins, offering an exceptional suburban location for top employee recruiting and retention, without the headache of stop-and-go traffic.



7



RIDGEDALE CENTER

& THE SHOPS AT WEST END



Stay



Play



Shop

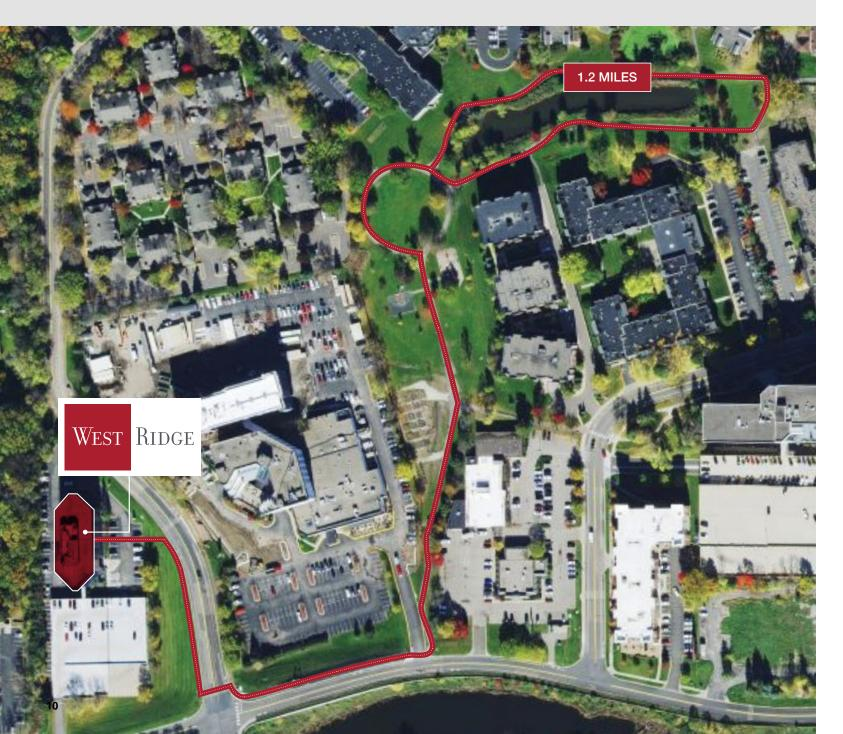


∃at

SHELARD PARK **TRAIL**

Enjoy the picturesque walking trail that weaves through Shelard Park, accessible via the paved walkway east of the property. The total trail loop is approximately 1.2 miles.





THE CITY OF ST. LOUIS **PARK**

Enjoy a multitude of different social and recreational activities in St. Louis Park.

The city operates 52 parks that provide recreation, community space & beauty no matter what season.



160-acre nature preserve




Year-round interpretive center



Outdoor recreational programs including kids' camps, family events, and environmental education courses







Driving range plus free club rental



18-hole regulation course



Lawn bowling



Three-One-Six Bar + Grill



Hockey tournaments



Open skating



Supervised warming shelter



West Ridge

1000 SHELARD PKWY St. Louis Park, MN

FOR MORE **INFORMATION**

BRENT KARKULA +1 612 217 5153 brent.karkula@am.jll.com LAURA FARRELL +1 612 217 6744 laura.farrell@am.jll.com



